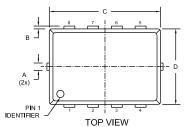
Package Details

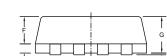
TLM832 Case

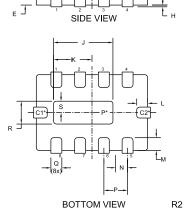




Mechanical Drawing







DIMENSIONS								
	INC	HES	MILLIMETERS					
SYMBOL	MIN	MAX	MIN	MAX				
A	0.007	0.012	0.170	0.300				
В	-	0.005	-	0.125				
С	0.114	0.122	2.900	3.100				
D	0.075	0.083	1.900	2.100				
E	0.006	0.010	0.150	0.250				
F	0.026	0.030	0.650	0.750				
G	0.031	0.039	0.800	1.000				
Н	0.000	0.002	0.000	0.050				
J	0.059	0.067	1.500	1.700				
K	0.036	0.044	0.910	1.110				
L	0.008	0.018	0.200	0.450				
M	0.008	0.018	0.200	0.450				
N	0.013		0.325					
Р	0.026		0.650					
Q	0.009	0.013	0.240	0.340				
R	0.017	0.025	0.430	0.630				
S	0.006	0.014	0.160	0.360				
TLM832 (REV: R2)								

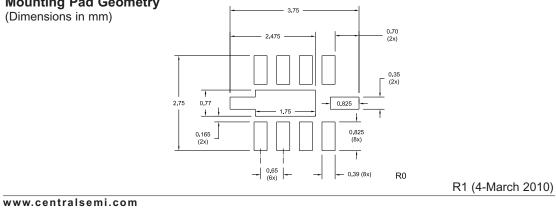
Part Marking: 2-3 Character Alpha/Numeric Code

Lead Code:

Reference individual device datasheet.

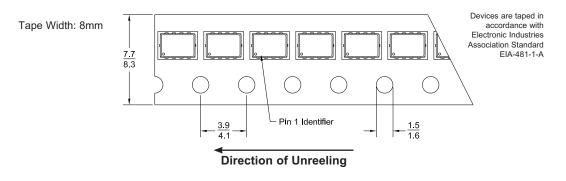
- * Note:
 Exposed pad P internally connected to pins 1, 2, 3, 6, 7, 8
 Exposed metallized connection C1 internally connected to pins 1, 2, 3, 6, 7, 8
 Exposed metallized connection C2 internally connected to pin 5

Mounting Pad Geometry





Tape Dimensions and Orientation (Dimensions in mm)



Packaging Base

7" Reel = 3,000 pcs.

Reel Labeling Information

Each reel is labeled with the following information:

Central Part Number, Customer Part Number, Purchase Order Number, Quantity, Lot Number, Date Code, Ship Date and Marking Code.

Reel Packing Information

Reel Size	Reels per Box (Maximum)	Parts per Box (Maximum)	Box Dimensions		Shipping Weight (Max.)	
			INCH	СМ	LB	KG
7"	9	27,000	9x9x5	23x23x13	4	2
	17	51,000	9x9x9	23x23x23	7	4
	40	120,000	21x9x9	53x23x23	14	7
	108	324,000	27x9x17	69x23x43	39	18

Ordering Information

- For devices taped and reeled on 7" reels, add TR suffix to part number.
- All SMDs are available in small quantities for prototype and manual placement applications.

www.centralsemi.com

R1 (4-March 2010)