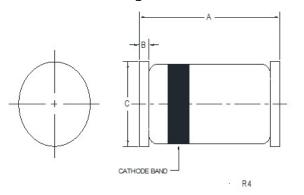
# Package Details MELF Case





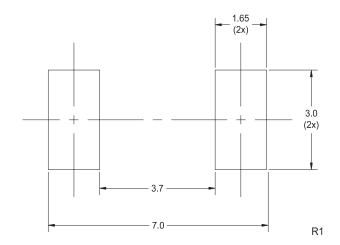
# **Mechanical Drawing**



DIMENSIONS								
1,73,000,73,101	INC	HES	MILLIMETERS					
SYMBOL	MIN	MAX	MIN	MAX				
Α	0.185	0.217	4.70	5.50				
В	0.012	0.022	0.30	0.56				
C (DIA)	0.094	0.115	2.40	2.92				
			MELF (REV:R4)					

Part Marking: Cathode Band

# Mounting Pad Geometry (Dimensions in mm)



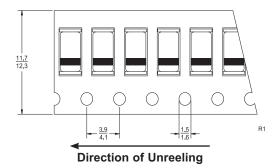
# Package Details





#### Tape Dimensions and Orientation (Dimensions in mm)

Tape Width: 12mm



Devices are taped in accordance with Electronic Industries Association Standard EIA-481-1-A

#### **Packaging Base**

7" Reel = 1,500 pcs.

#### **Reel Labeling Information**

#### Each reel is labeled with the following information:

Central Part Number, Customer Part Number, Purchase Order Number, Quantity, Lot Number, Date Code and Ship Date.

#### **Reel Packing Information**

Reel	Reels per	Parts per Box (Maximum)	Box Dimensions		Shipping Weight (Max.)	
Size	Box (Maximum)		INCH	СМ	LB	KG
7"	6	9,000	9x9x5	23x23x13	6	3
	13	19,500	9x9x9	23x23x23	11	5
	32	48,000	21x9x9	53x23x23	27	13
	82	123,000	27x9x17	69x23x43	68	31

# Ordering Information

- For devices taped and reeled on 7" reels, add TR suffix to part number.
- All SMDs are available in small quantities for prototype and manual placement applications.