

SURFACE MOUNT SILICON DUAL, ISOLATED OPPOSING SCHOTTKY DIODE



• DC-DC converter output rectification

**APPLICATIONS:** 

· LED drive circuits

· Power management

Reverse polarity protection

# Central semiconductor Corp.

www.centralsemi.com

# DESCRIPTION:

The CENTRAL SEMICONDUCTOR CMLSH05-10DA consists of two (2) individual electrically isolated 100 Volt Schottky diodes with opposing polarity and packaged in the space saving SOT-563 surface mount case. This device has been designed for size constrained applications requiring high voltage Schottky diodes.

# MARKING CODE: 10C

# FEATURES:

- Smallest available 100V dual, isolated Schottky diode
- High reverse voltage
- · Low forward voltage
- Low reverse leakage current

MAXIMUM RATINGS: (T <sub>A</sub> =25°C) Peak Repetitive Reverse Voltage Continuous Forward Current Peak Forward Surge Current, tp=10ms Power Dissipation	SYMBOL V <sub>RRM</sub> IF IFSM PD	100 500 750 250	UNITS V mA mA mW
Operating and Storage Junction Temperature	τ <sub>J</sub> , T <sub>stg</sub>	-65 to +150	°C
Thermal Resistance	Θ <sub>JA</sub>	500	W\C°

ELECTRICAL	CHARACTERISTICS PER DIODE:	(T <sub>A</sub> =25°C unles	s otherwise	noted)

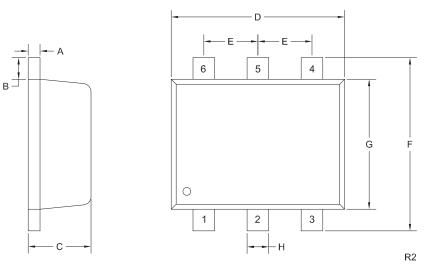
symbol I <sub>R</sub>	TEST CONDITIONS V <sub>R</sub> =100V	MIN	<b>TYP</b> 0.1	<b>MAX</b> 5.0	<b>UNITS</b> μΑ
BVR	I <sub>R</sub> =200μΑ	100	110		V
V <sub>F</sub>	I <sub>F</sub> =500mA		0.82	0.85	V

R4 (1-July 2015)

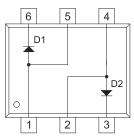


# SURFACE MOUNT SILICON DUAL, ISOLATED OPPOSING SCHOTTKY DIODE

# SOT-563 CASE - MECHANICAL OUTLINE



**PIN CONFIGURATION** 



DIMENSIONS				
	INCHES		MILLIMETERS	
SYMBOL	MIN	MAX	MIN	MAX
A	0.0027	0.007	0.07	0.18
B	0.008		0.20	
С	0.017	0.024	0.45	0.60
D	0.059	0.067	1.50	1.70
E	0.020		0.50	
F	0.059	0.067	1.50	1.70
G	0.043	0.051	1.10	1.30
Н	0.006	0.012	0.15	0.30
SOT-563 (REV: R2)				

SOT-563 (REV: R2)

LEAD CODE: 1) Anode D1 2) Anode D2

3) Cathode D2 4) Anode D2 5) Anode D1 6) Cathode D1

MARKING CODE: 10C

R4 (1-July 2015)

www.centralsemi.com



SURFACE MOUNT SILICON DUAL, ISOLATED OPPOSING SCHOTTKY DIODE



#### Typical Per Diode Leakage Current Typical Per Diode Forward Voltage 100,000 -1,000 T<sub>A</sub>=125°C T<sub>A</sub>=125°C I<sub>R</sub>, Leakage Current (nA) I<sub>F</sub>, Forward Current (mA) 10,000 100 T<sub>A</sub>=75°C 1,000 T\_=25°C 10 100 T<sub>A</sub>=25°C 10 0.1 50 60 70 80 90 100 100 200 300 400 500 600 20 30 40 10 V<sub>R</sub>, Reverse Voltage (Volts) **Typical Per Diode Capacitance** Power Derating 100 -275 -T<sub>A</sub>=25°C 250 f=1.0MHz 225 -C, Capacitance (pF) Power Dissipation (mW) 200 -175 -150 -10 125 -100

100

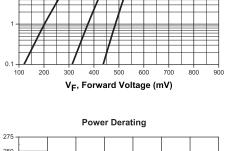
10

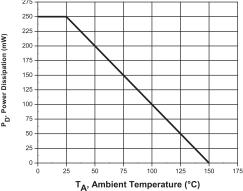
V<sub>R</sub>, Reverse Voltage (Volts)

# **TYPICAL ELECTRICAL CHARACTERISTICS**

www.centralsemi.com

1 + 0.1





R4 (1-July 2015)

# **OUTSTANDING SUPPORT AND SUPERIOR SERVICES**

#### **PRODUCT SUPPORT**

Central's operations team provides the highest level of support to insure product is delivered on-time.

- Supply management (Customer portals)
- Inventory bonding
- · Consolidated shipping options

#### **DESIGNER SUPPORT/SERVICES**

Central's applications engineering team is ready to discuss your design challenges. Just ask.

- Free quick ship samples (2<sup>nd</sup> day air)
- Online technical data and parametric search
- SPICE models
- Custom electrical curves
- Environmental regulation compliance
- Customer specific screening
- Up-screening capabilities

ss your design challenges.

· Custom product packing

- Special wafer diffusions
- PbSn plating options
- Package details
- Application notes
- · Application and design sample kits

Custom bar coding for shipments

Custom product and package development

## **REQUESTING PRODUCT PLATING**

- 1. If requesting Tin/Lead plated devices, add the suffix "TIN/LEAD" to the part number when ordering (example: 2N2222A TIN/LEAD).
- If requesting Lead (Pb) Free plated devices, add the suffix "PBFREE" to the part number when ordering (example: 2N2222A PBFREE).

# CONTACT US

## **Corporate Headquarters & Customer Support Team**

Central Semiconductor Corp. 145 Adams Avenue Hauppauge, NY 11788 USA Main Tel: (631) 435-1110 Main Fax: (631) 435-1824 Support Team Fax: (631) 435-3388 www.centralsemi.com

Worldwide Field Representatives: www.centralsemi.com/wwreps

Worldwide Distributors: www.centralsemi.com/wwdistributors

For the latest version of Central Semiconductor's **LIMITATIONS AND DAMAGES DISCLAIMER**, which is part of Central's Standard Terms and Conditions of sale, visit: <u>www.centralsemi.com/terms</u>

