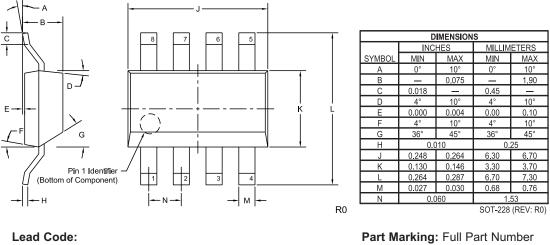




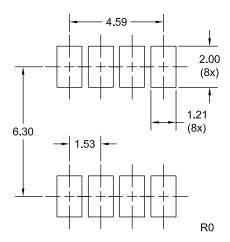


Mechanical Drawing



Reference individual device datasheet.

Mounting Pad Geometry (Dimensions in mm)

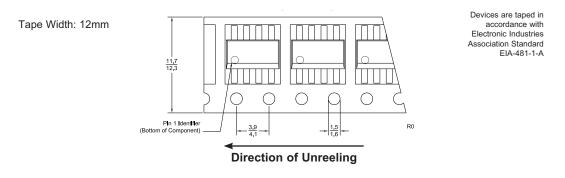


R1 (4-March 2010)

www.centralsemi.com



Tape Dimensions and Orientation (Dimensions in mm)



Packaging Base

7" Reel = 1,000 pcs.

Reel Labeling Information

Each reel is labeled with the following information:

Central Part Number, Customer Part Number, Purchase Order Number, Quantity, Lot Number, Date Code, Ship Date and Marking Code.

Reel Packing Information

Reel Size	Reels per Box (Maximum)	Parts per Box (Maximum)	Box Dimensions		Shipping Weight (Max.)	
			INCH	СМ	LB	KG
7"	6	6,000	9x9x5	23x23x13	4	2
	13	13,000	9x9x9	23x23x23	8	4
	32	32,000	21x9x9	53x23x23	19	9
	82	82,000	27x9x17	69x23x43	48	22

Ordering Information

- For devices taped and reeled on 7" reels, add TR suffix to part number.
- All SMDs are available in small quantities for prototype and manual placement applications.

www.centralsemi.com

R1 (4-March 2010)