SURFACE MOUNT SILICON LOW CAPACITANCE QUAD TVS/DIODE ARRAY





www.centralsemi.com

DESCRIPTION:

The CENTRAL SEMICONDUCTOR CTLTVS5-4 is a 4-line TVS/Diode array packaged in a TLM1031 surface mount case. With its ultra low capacitance, this device was designed to protect four high speed data or transmission lines from over-voltage transients and ESD damage.

MARKING CODE: CTL5

APPLICATIONS:

- USB 3.0 Power and Data Line Protection
- HDMI Interface Protection
- Tablets, Monitors, Displays, Smart Phones
- Ethernet Ports

FEATURES:

- Low capacitance
- · Low clamping voltage
- Protects four I/O lines

MAXIMUM RATINGS: (T _A =25°C)	SYMBOL		UNITS
Peak Pulse Current (8x20µs)	lpp	2.5	Α
Peak Power Dissipation (8x20µs)	P_{PK}	32.5	W
Electrical Fast Transient (IEC 61000-4-4) (5x50ns)	EFT	40	Α
ESD Voltage (IEC 61000-4-2, Air)	V_{ESD}	15	kV
ESD Voltage (IEC 61000-4-2, Contact)	V_{ESD}	8.0	kV
Operating and Storage Junction Temperature	T _J , T _{stq}	-55 to +150	°C

ELECTRICAL CHARACTERISTICS PER DIODE: (TA=25°C)

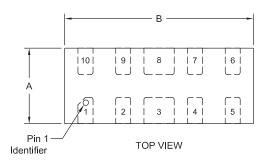
Maximum Reverse Stand-off	Break	erse down tage	Maximum Reverse Leakage Current	Clamping	mum g Voltage o GND	TLP CI	ical amping tage	Typical Dynamic Resistance	Maximum Off State Junction Capacitance (V _R =0, f=1.0MHz)	
Voltage	I/O to	GND	I/O to GND	(8x2	(0μs)	(Not	te 1)	(Note 1)	I/O to GND	I/O to I/O
V _{RWM}	V _Z @	1.0mA	I _R @ V _{RWM}	v _c (@ I _{PP}	V _{CL} @	① I _{PP}	R _{DYN}	СJ	СJ
V	MIN V	MAX V	μΑ	v	A	V	Α	Ω	pF	pF
5.0	6.0	9.0	1.0	12	1.0	12	4.0	0.5	0.8	0.4
5.0	0.0	9.0	1.0	13	2.5	14	8.0	0.5	0.6	0.0

Note 1: Transmission Line Pulse (TLP) conditions: Z_0 =50 Ω , tp=100ns

SURFACE MOUNT SILICON LOW CAPACITANCE **QUAD TVS/DIODE ARRAY**



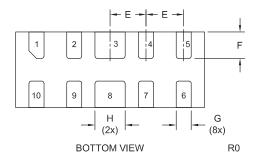
TLM1031 CASE - MECHANICAL OUTLINE



DIMENSIONS					
	INCHES		MILLIMETERS		
SYMBOL	MIN	MAX	MIN	MAX	
Α	0.037	0.041	0.95	1.05	
В	0.096	0.100	2.45	2.55	
С	0.000	0.002	0.00	0.05	
D	0.018	0.022	0.45	0.55	
E	0.020		0.50		
F	0.012	0.016	0.30	0.40	
G	0.006	0.010	0.15	0.25	
Н	0.014	0.018	0.35	0.45	
TLM1031 (REV:R0)					

SIDE VIEW



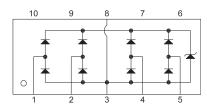


LEAD CODE:

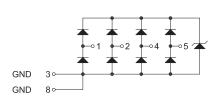
1) I/O 6) N/C 2) I/O 7) N/C 8) Ground 9) N/C 3) Ground 4) I/O 10) N/C 5) I/O

MARKING CODE: CTL5

PIN CONFIGURATION



SCHEMATIC

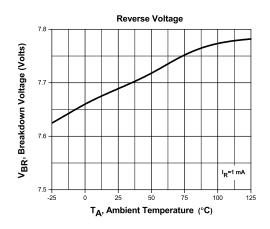


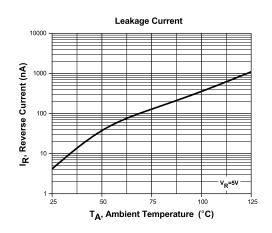
R4 (4-September 2015)

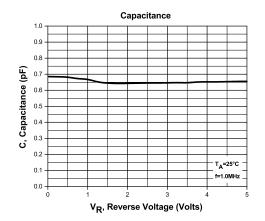


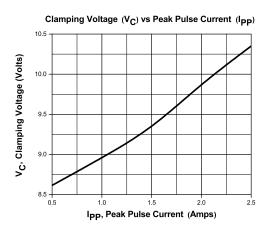


TYPICAL ELECTRICAL CHARACTERISTICS





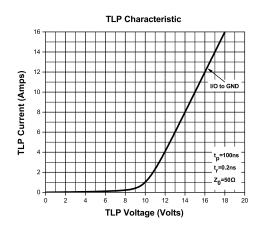


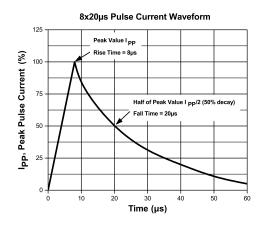


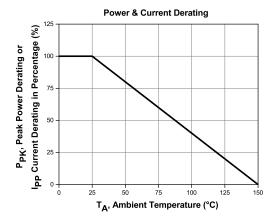




TYPICAL ELECTRICAL CHARACTERISTICS







OUTSTANDING SUPPORT AND SUPERIOR SERVICES



PRODUCT SUPPORT

Central's operations team provides the highest level of support to insure product is delivered on-time.

- Supply management (Customer portals)
- · Inventory bonding
- · Consolidated shipping options

- · Custom bar coding for shipments
- · Custom product packing

DESIGNER SUPPORT/SERVICES

Central's applications engineering team is ready to discuss your design challenges. Just ask.

- Free guick ship samples (2nd day air)
- Online technical data and parametric search
- SPICE models
- · Custom electrical curves
- · Environmental regulation compliance
- · Customer specific screening
- · Up-screening capabilities

- Special wafer diffusions
- PbSn plating options
- · Package details
- Application notes
- · Application and design sample kits
- Custom product and package development

REQUESTING PRODUCT PLATING

- 1. If requesting Tin/Lead plated devices, add the suffix "TIN/LEAD" to the part number when ordering (example: 2N2222A TIN/LEAD).
- 2. If requesting Lead (Pb) Free plated devices, add the suffix "PBFREE" to the part number when ordering (example: 2N2222A PBFREE).

CONTACT US

Corporate Headquarters & Customer Support Team

Central Semiconductor Corp. 145 Adams Avenue Hauppauge, NY 11788 USA

Main Tel: (631) 435-1110 Main Fax: (631) 435-1824

Support Team Fax: (631) 435-3388

www.centralsemi.com

Worldwide Field Representatives: www.centralsemi.com/wwreps

Worldwide Distributors:

www.centralsemi.com/wwdistributors

For the latest version of Central Semiconductor's **LIMITATIONS AND DAMAGES DISCLAIMER**, which is part of Central's Standard Terms and Conditions of sale, visit: www.centralsemi.com/terms

www.centralsemi.com (001)